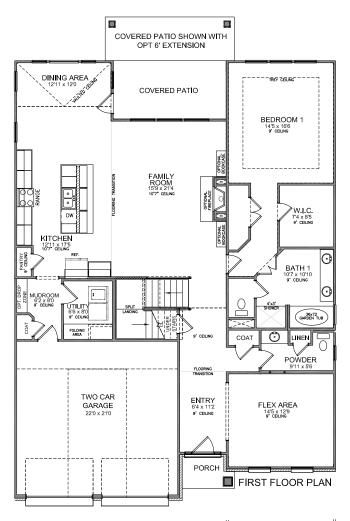
## Newcomb II =



Elevation A



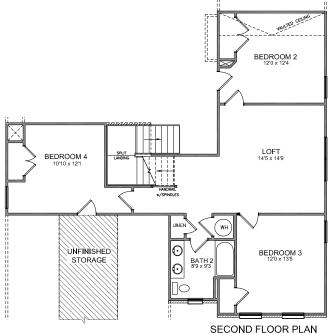
## Newcomb II =

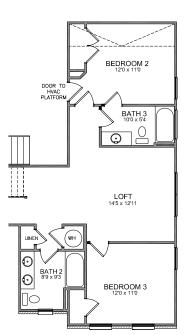




OPT. BATH 1: 42x72 DROP IN GARDEN TUB, AND 4'x3'8 FULLY TILED SHOWER WITH GLASS RETURN PANEL







2ND FLOOR w/OPT. 3RD BATH

CENTRAL KENTUCKY
Christie's International Real Estate
Bluegrass
Lexington Area
859.245.1179

LOUISVILLE AREA
Berkshire Hathaway Home Services
Parks and Weisberg Realtors
502.238.1890

KNOXVILLE AREA Realty Executives Associates 865.693.3232



Basement and options will cause variances in floor plans. Contact your sales associate for more information. Because we are constantly working to improve our homes, floor plans are subject to change without notice.

